

LIQUID LEVEL SWITCHES GENWEC WV576002 (Vertical)

FUNCTION:

The GENWEC float switch is mounted vertically. The float lever carries a permanent magnet that is attracted by another magnet mounted similarly in the switch housing.

The magnets are separated by a non-magnetic diaphragm, which makes it fully sealed and unlike the switch WV576001 have different pole directed towards each other to create attraction.

TECHNICAL SPECIFICATIONS:

Switch housing: Stainless Steel AISI-304 (Optional AISI-316).

Wetted parts: Stainless Steel AISI 316.

Max. Working pressure: 20 bar.

Standard flange to Look at the drawing on request

DIN, ANSI / ASME.

Max. Working temperature:

Fluid 225°C Ambient 80°C

Hysteresis mm.: 25 mm

Electrical gland connection: M16 x 1,5 mm

Gland: IP 68, with norm on request cable 3x1,5 or 4x1,5 mm

(3 Mts)

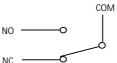
IP 68 Max. gland pressure: 5 bar.

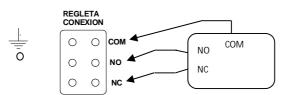


SWITCH:

21(8)A 250V~ 1E4

16(4)A 250V~ 25E3 T85µ









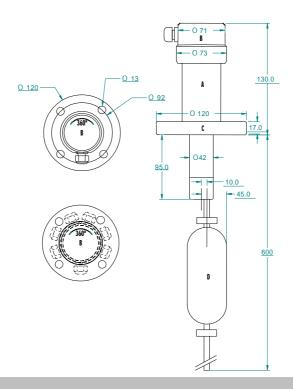
LIQUID LEVEL SWITCHES **GENWEC**° WV576002 (Vertical)

CONSTRUCTIÓN:

The GENWEC float switch consists of 3 main parts:

A/B. Housing with electrical switch. (B part can turn 360° for easy installation).

- C. Mounting flange
- D. Float diameter 70 x 140 (Diameter 74 mm with welding)(Standard length).
- E: Standard length 600 mm. (On request, other lengths).



PRODUCT DESCRIPTION:

Level switches are designed to PUMP/VALVE CONTROL.

One switch starts the pump by activating a holding relay and the other switch brakes the holding relay when the desired liquid level has been reached.

CUSTOMER SEGMENT:

- Power plants, incineration units, combustion units..
- General food industry..
- Shipbuilding.
- Pharmaceutical industry.
- Water treatment plants.
- · Chemical industry.
- General liquid handling industry.

